## CSE491/596 (Extra) Grover's Algorithm---and Feynman's Briar Patch?

All of our previous quantum algorithms have been ones where an n-qubit Hadamard transform has been applied once, then an oracle gate or other computation to create a functional superposition

$$\sum_{x \in \{0,1\}n} |x\rangle |f(x)\rangle,$$

and then *one* further transform---Hadamard or Fourier---before measuring the entire output. [Footnote: the notation  $|xf(x)\rangle$  for the body of the sum is equivalent.] Further iterations are managed by a routine with *classical* control. Grover's algorithm, however, has successive quantum stages that each use two banks of Hadamard gates. The  $2^n \times 2^n$  matrices  $\mathbf{H}^{\otimes n}$  are just as easy as any other in a "Schrödinger-style" simulation where you multiply matrices. But in a "Feynman-style" simulation where we count nondeterministic witness strings, the repeated Hadamard transforms mushroom the witness space. (This is why the **groverDemo** in my simulator has not been implemented yet.)

Grover's algorithm as originally presented applies only at "witness scale": a space of  $N=2^q$  potential witness strings using q=q(n) qubits, **not** N separate physical locations as commonly talked about. Whether it can apply to N physical sites with  $\widetilde{O}(\sqrt{N})$  **effort** is IMHO controversial. However, at witness scale, there aren't even  $\sqrt{N}$  physical sites, only q qubits with basis vectors  $|0^q\rangle$  through  $|1^q\rangle$ . A solution set  $S\subseteq\{0,1\}^q$  is represented by the "hit vector"  $\mathbf{h}_S$  defined by

$$\mathbf{h}_{S}(y) = \begin{cases} \frac{1}{\sqrt{|S|}} & \text{if } y \in S \\ 0 & \text{otherwise} \end{cases}.$$

This is just the normalized sum of the basis vectors corresponding to strings in S. *Except:* if S is empty, then this would be the zero vector in  $\mathbb{C}^N$ , which is not a legal quantum state. There is a further worm in this apple:

- There are  $2^N = 2^{2^q}$  different possible subsets S.
- Thus it seems that each hit vector  $\mathbf{h}_S$  carries N bits of information.
- However, we are using only  $q \ll N$  qubits, and we need to note:

**Holevo's Theorem**: It is not possible to extract more than q bits of classical information from any q-qubit quantum state.

Thus, like the situation with graph states, the quantum representation of solution sets is inevitably *lossy*.

This is part reason for Lov Grover's original attention only to singleton sets  $S = \{y\}$ , whereupon we simply have  $\mathbf{h_S} = |y\rangle$ . Then distinguishing among the  $2^q$  possibilities (all of them not the empty set) involves only q bits of information. Any setting that allows |S| > 1 involves some information smearing. The final point here is that the measurement at the end of the algorithm will give you just *one* witness, not necessarily the whole set of them. When  $S = \{y\}$  it is the whole set, but otherwise not.

At witness scale, the running time is not sub-linear but merely quadratically sub-exponential:  $\widetilde{O}\left(\sqrt{N}\right) = n^{O(1)}2^{q(n)/2}$ , which is still 2-to-the-linear exponential time, not even  $2^{q(n)^{1/2}}$ . Here the multipler---which is the time per iteration---includes the polynomial gate count  $s = s(n) = n^{O(1)}$ . As an aside, I am skeptical that this is a true measure of quantum effort. Well, we should examine the quantum circuits, after seeing the idea of the algorithm.

[I will look for a way to simplify the next section. In any event, my lecture will skim over it in order to focus ont he wheel diagram in the enxt section.]

## **How Grover Search Works**

Grover's algorithm actually operates completely within a 2-dimensional subspace of  $\mathbb{C}^N$ . The subspace is spanned by two vectors:  $\mathbf{h}_S$  and the vector  $\mathbf{j} = \mathbf{H}^{\otimes q} |0^q\rangle$ . (Unless  $S = \{0,1\}^q$  in toto, which makes them equal.) We do not know  $\mathbf{h}_S$  in advance, but we do know  $\mathbf{j}$ . The "miss" vector  $\mathbf{m}_S = \mathbf{h}_{\sim S}$  also belongs to the subspace, since it equals

$$\frac{\sqrt{N} \cdot \mathbf{j} - \sqrt{|S|} \cdot \mathbf{h}_{S}}{\sqrt{N - |S|}}, \quad \text{so that} \quad \mathbf{j} = \frac{\sqrt{N - |S|}}{\sqrt{N}} \mathbf{m}_{S} + \frac{\sqrt{|S|}}{\sqrt{N}} \mathbf{h}_{S}.$$

We don't know  $\mathbf{m}_S$  either, but provided S is given by a polynomial-time decidable witness predicate R(x, y) of our problem instance x, then we can reflect around it by means of the **Grover oracle** 

$$U_R[xy, xy] = (-1)^{R(x,y)} = \begin{cases} -1 & \text{if } R(x,y) \\ 1 & \text{if } \neg R(x,y) \end{cases}$$

When x is fixed, the Grover oracle drops down to an  $N \times N$  diagonal matrix  $G_x$  with entry  $G_x[y,y] = -1$  if  $y \in S$  and  $G_x[y,y] = 1$  otherwise. To compute it, we can apply an idea that the textbook calls "flipping a switch" in section 6.5 but might be better called the idea of using an extra qubit as a *catalyst*. The catalyst is that we initialize the extra qubit not to  $|0\rangle$  or  $|1\rangle$  but to

$$\mathbf{d} = \mathbf{H}|1\rangle = \frac{1}{\sqrt{2}}(|0\rangle - |1\rangle).$$

We can create a quantum circuit  $C_0$  of deterministic gates only (Toffoli plus constant initializations) for the reversable form of the Boolean function  $f_x(y) = R(x,y)$ , which is the (q+1)-bit function  $F_x(yb) = y(b \oplus f_x(y))$ . Now define  $g_x(y) = C_0(|y\rangle \otimes \mathbf{d})$  using our catalyst. We get

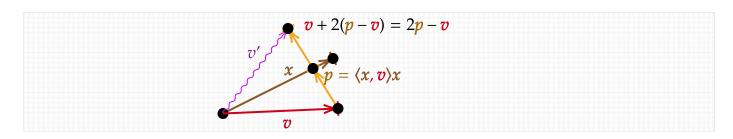
$$g_{x}(y) = C_{0}(|y\rangle\left(\frac{|0\rangle - |1\rangle}{\sqrt{2}}\right) = \frac{C_{0}|y0\rangle - C_{0}|y1\rangle}{\sqrt{2}} = \frac{1}{\sqrt{2}}(|y\rangle|f_{x}(y)\rangle - |y\rangle|\neg f_{x}(y)\rangle)$$

$$= \begin{cases} \frac{|y1\rangle - |y0\rangle}{\sqrt{2}} & \text{if } f_{x}(y) = 1\\ \frac{|y0\rangle - |y1\rangle}{\sqrt{2}} & \text{if } f_{x}(y) = 0 \end{cases} = \begin{cases} |y\rangle\otimes(-\mathbf{d}) & \text{if } R(x,y)\\ |y\rangle\otimes\mathbf{d} & \text{if } \neg R(x,y) \end{cases} = (-1)^{R(x,y)}|y\rangle\otimes\mathbf{d}$$

If we "throw away" the last qubit (say by measuring it and ignoring the result) then we get the Grover oracle action on the first q qubits. So for polynomial-time witness predicates R(x, y), the Grover oracle is feasible to compute.

The key next point is that in the geometry of the 2-dimensional space, the Grover oracle represents reflection around the *miss* vector  $\mathbf{m}_S$ . Note first that  $G_x\mathbf{m}_S=\mathbf{m}_S$  because no nonzero entry gets negated. And  $G_x\mathbf{h}_S=-\mathbf{h}_S$  because all the nonzero entries get negated. Therefore the action of  $G_x$  in this space is *reflection about*  $\mathbf{m}_S$ .

The other operation we want is reflection about  $\mathbf{j}$ . In general, reflection of a vector v around a vector x involves first taking the projection of v onto x, which is  $\langle v, x \rangle x$ . Then we want to move v by twice the difference of that to v:



The matrix operator that creates the projection of an argument v along x is the **outer product**  $|x\rangle\langle x|$ , whose [i,j] entry is  $x_i\overline{x_j}$ . The Dirac notation is especially handy here, because we can do

$$|x\rangle\langle x|\cdot|v\rangle = |x\rangle\langle x|v\rangle = \langle x,v\rangle|x\rangle.$$

So the operator that creates the reflection is  $2|x\rangle\langle x|-I$ . In the case  $x=\mathbf{j}$  this is given by the matrix  $2\mathbf{J}-\mathbf{I}$  where each entry of  $\mathbf{J}$  is  $\frac{1}{N}$  and  $\mathbf{I}$  is the  $N\times N$  identity matrix.

Because we are talking about exponential-sized matrices, it is relevant to ask about the feasibility of computing their actions. An equation by which to build the reflection about **i** is

$$2\mathbf{J} - \mathbf{I} \ = \ \mathbf{H}^{\otimes q} (-1)^{NOR(1..q)} \mathbf{H}^{\otimes q}.$$

The  $(-1)^{NOR(1..q)}$  is implemented via a controlled- ${\bf Z}$  gate on one qubit with controls on the other (q-1) qubits---it doesn't matter which, as the gate is symmetric. By itself, that gate computes  $(-1)^{AND(1..q)}$ , so it is sandwiched between two banks of  ${\bf NOT}$  gates to get the action of NOR. To see why this works, consider first that on any basis input  $|x\rangle$ ,  ${\bf H}^{\otimes q}|x\rangle=\frac{1}{\sqrt{N}}\sum_y (-1)^{x\odot y}|y\rangle$ . Applying the  $(-1)^{NOR(1..q)}$  gives

$$\frac{1}{\sqrt{N}} \sum_{y \neq 0^q} (-1)^{x \odot y} |x\rangle + \frac{(-1)}{\sqrt{N}} (-1)^{x \odot 0^q} |0^q\rangle = \frac{1}{\sqrt{N}} \sum_{y} (-1)^{x \odot y} |y\rangle - \frac{2}{\sqrt{N}} |0^q\rangle$$

Applying  $\mathbf{H}^{\otimes q}$  again gives

$$\frac{1}{N} \sum_{y} \sum_{z} (-1)^{x \odot y} (-1)^{z \odot y} |z\rangle - \frac{2}{N} \sum_{z} (-1)^{z \odot 0^{q}} |z\rangle = \frac{1}{N} \sum_{y} \sum_{z} (-1)^{(x \oplus z) \odot y} |z\rangle - \frac{2}{N} \sum_{z} |z\rangle$$

Now the outer sum over y in the first term vanishes except when z = x, so we get

$$\frac{1}{N}\sum_{y}|x\rangle - \frac{2}{N}\sum_{z}|z\rangle = |x\rangle - \frac{2}{N}\sum_{z}|z\rangle = (\mathbf{I} - 2\mathbf{J})|x\rangle.$$

This is (-1) times what we expected, but the global scalar does not matter. The last thing to say is that whenever v belongs to our 2-dimensional subspace, the reflection of v around  $\mathbf{i}$  stays within it.

## **The Search Process**

Let  $\alpha$  stand for the angle between  $\mathbf{j}$  and  $\mathbf{m}_S$ . Then  $\alpha = \cos^{-1}\langle \mathbf{j}, \mathbf{m}_S \rangle = \sin^{-1}\langle \mathbf{j}, \mathbf{h}_S \rangle$ . When |S| = o(N) we can estimate

$$\alpha = \sin^{-1}\langle \mathbf{j}, \mathbf{h}_S \rangle \sim \langle \mathbf{j}, \mathbf{h}_S \rangle = \frac{\sqrt{|S|}}{\sqrt{N}}.$$

The number of iterations (each a pair of reflections) we will need is about  $\frac{\pi/2}{2\alpha} = \frac{\pi}{4\alpha} \approx \frac{\pi}{4} \sqrt{\frac{N}{S}}$ . This is always about the square root of the expected time for guessing uniformly at random and verifying. If

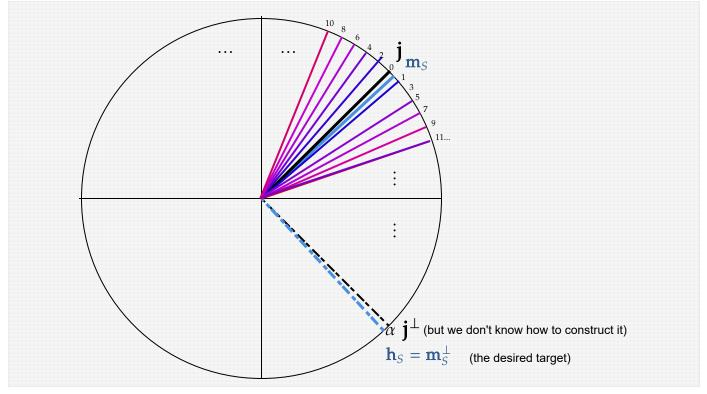
we know |S|, then we know how many iterations to make before measuring; if we don't know |S|, then there are further tradeoffs discussed later. In any event, unless  $|S| = \Omega(N)$ , we have  $\alpha = o(1)$ , so that the angle  $\alpha$  is best pictured as very small. When  $|S| \leq \sqrt{N}$ , we have

$$\frac{1}{\sqrt{N}} \le \alpha \le \frac{1}{\sqrt[4]{N}}$$

as the most relevant range of angles. Now to summarize what we know and don't know:

- 1. We know a vector  $\mathbf{j}$  in the two-dimensional subspace H generated by the hit vector  $\mathbf{h}_S$  and its orthogonal complement, the miss vector  $\mathbf{m}_S$ .
- 2. The goal is to build a quantum state  $\phi$  whose vector is within  $\epsilon$  of  $\mathbf{h}_S$ , so that measuring  $\phi$  will with probability  $\approx 1 \epsilon$  yield a member of S.
- 3. We know that  $\mathbf{j}$  is close to  $\mathbf{m}_S$ , so that  $\mathbf{j}^{\perp}$  is close to  $\mathbf{h}_S$  (or opposite to  $\mathbf{h}_S$ ---either way, measuring  $\mathbf{j}^{\perp}$  would yield a solution whp.), but we have no idea how to construct  $\mathbf{j}^{\perp}$  within H.
- 4. What we do have are feasible circuit components computing reflection around  $\mathbf{m}_S$  and reflection aound  $\mathbf{j}$  that stay within H.
- 5. If we know |S|, then we know the number of iterations that produces a vector  $\phi$  closest to  $\mathbf{h}_S$ . Moreover,  $\phi$  will be within angle  $\alpha$  of  $\mathbf{h}_S$ .

Here is a diagram of the iteration process. It is different from most other diagrams by emphasizing the smallness of  $\alpha$  and not giving the impression that  $\mathbf{j}^{\perp}$  is knowable by aligning it with vertical or horizontal axes. The iteration starts by reflecting the known vector  $\mathbf{j}$  around  $\mathbf{m}_S$ . The next five iterations (each a rotation by  $2\alpha$  effected by two reflections) are shown and color-coded.



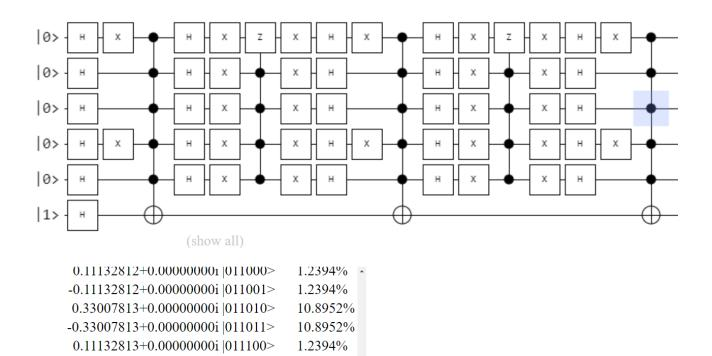
It may seem strange that we cannot jump straight to  $\mathbf{j}^\perp$  from  $\mathbf{j}$  or otherwise leverage the initial proximity to  $\mathbf{m}_S$  in a way that would at least allow taking bigger steps toward  $\mathbf{h}_S$  than repeated rotation by  $2\alpha$ . It looks even more enticing upon realizing that getting within  $45^\circ$  of  $\mathbf{h}_S$ , that means anywhere in the lower-right quadrant shown, gives at least a  $\sin^2\left(\frac{\pi}{4}\right) = \frac{1}{2}$  chance of the measurement giving a string in S.

The picture makes it look like we could hit that quadrant quickly just by throwing darts at it. But the point is that the "dartboard" H is hidden inside a vastly higher dimensional space, and we have no direct information besides the  $\mathbf{i}$  vector of how it lies. In fact, the above process is tightly optimal.

If |S| is unknown, we can guess a stopping time  $t \leq \sqrt{N}$  uniformly at random. Now the "dartboard" reasoning works in our favor since everything happens within the subspace H, and the expected time to find a solution is only a constant factor greater than when |S| is known.

## **Circuit Implementation and Problematic Aspects**

The Grover oracle is deterministic except for the single Hadamard gate used to initialize the catalyst qubit to the difference state  $\mathbf{d}$ . We do not have to re-initialize it, however, because the output after the evaluation remains  $(-1)^{R(x,y)}|y\rangle\otimes\mathbf{d}$ . The issue is the reflection about  $\mathbf{m}_S$ . Done straightforwardly, it is heavy on the  $\mathbf{H}$  gates, as evinced by the following example in Davy Wybiral's quantum web applet:



Here the Grover oracle is  $\overline{x}_1 \wedge x_2 \wedge x_3 \wedge \overline{x}_4 \wedge x_5$  giving  $S = \{01101\}$ . This is implemented as a multicontrolled flip of the catalyst line (where a single  $\mathbf H$  follows the initial 1) with  $\mathbf X$  gates to make  $\overline{x}_1$  and

 $\overline{x}_4$ . The initial bank of Hadamards on the first five qubits is to create the  $\mathbf{j}$  vector on them. The four other banks, however, are for the two reflections about  $\mathbf{j}$ . The angle  $\alpha$  is  $\sin^{-1}\left(1/\sqrt{32}\right) = 0.1777...$  radians. The desired number of iterations is  $\frac{\pi}{4\alpha} = 4.42$ ; the diagram counts as 2.5 iterations. This is close enough to show more probability accumulating on the string 01101 on the first five qubits.

If we make a polynomial simulation out of this, however, the Hadamard gates for the reflections give rise to 20 new variables. The number of Feynman paths grows by a factor of more than 1,000 per iteration. (This also causes major branching in the witness space for problem 3 on assignment 4.) This growth quickly chokes the path-counting simulation written in C++ which I've demo'ed.

The multi-controlled Z gate has its own element of excess. Yes, OK, the Grover oracle in this case is also multi-controlled, but one expects to expend more effort on it---and it could be a larger network of gates with only one control each. The reflection about  $\mathbf{j}$ , however, really uses all the controls. IBM researchers have found even the double-controlled Toffoli gate to be difficult to engineer, which is why their preferred basis consists of  $\mathbf{H}$ ,  $\mathbf{CNOT}$ , and the  $\mathbf{T}$  gate.